




LEISTER Minor High Pressure Blower



Please read operating instructions carefully before use and keep for further reference.

APPLICATION

- The LEISTER Blower «Minor» is suitable for building into machines, installations and appliances. Because of its low weight, the blower can also be used as mobile air supply.
- Air supply for LEISTER Hot Air tools and Hot Air pistols, for intake air supply and for cooling.
- It is suitable for delivering air, non combustible, non corrosive and non explosive gases.



LEISTER Process Technologies, Riedstrasse, CH-6060 Sarnen/Switzerland Tel. +41 41 662 74 74 Fax +41 41 662 74 16 www.leister.com sales@leister.com



WARNING



Danger! Unplug the tool before opening it, as live components and connections are exposed.



CAUTION



The **voltage rating** stated on the tool should correspond to the mains voltage.



For personal protection, we strongly recommend the tool be connected to an RCCB (Residual Current Circuit Breaker) / GFCI (Ground Fault Circuit Interrupter) before using it on building sites.



Protect tool from damp and wet.

TEST SIGNS



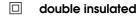




and others

TECHNICAL DATA

Electrical safety



Design ٧~ Voltage W Capacity Frequency Hz Air flow I/min. Static pressure Pa Noise level dB (A) Diameter of air outlet (external Ø) mm °C Ambient temperature Weight kg

radial compressor

42, 120, 230

Mains voltage cannot be switched over

90 50/60

max. 400 (manual air slide)

5000 67

14,5

< 60

mm

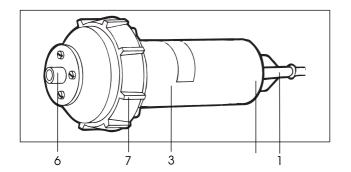
1,2 with 3 m cord

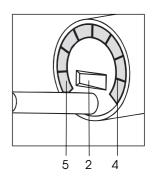
250 x 95

100 Pa = 1 mbar

Size (LxBxH)

Description of tool





- 1. Cord to mains
- 2. On/off switch
- 3. Handle
- 4. Air slide
- 5. Air filter
- 6. Air outlet/hose connection Ø 14,5 mm
- 7. Rubber stand

Operation

- Connect air hose to **air outlet (6)** with a clamp or screw band. If possible use short hoses to prevent loss of air flow.
- Connect tool to the mains.
- Switch on (2).
- Reduce air flow as required by use of the air slide (4).
- The blower should only take in air at < 60°C.



MAINTENANCE

• The tool's air filter (5) should be cleaned with a fine brush.

SERVICE AND REPAIR

- The carbon brushes in the motor should be checked by your Service Centre after about 1000 hours running time.
- Repairs should only be carried out by authorised LEISTER Service Centres.
 They guarantee a specialised and reliable Repair Service within 24 hours using original spare parts lists.

GUARANTEE AND LIABILITY

- Guarantee and liability are in accordance with the guarantee certificate as well as with the currently valid general business and sales conditions.
- LEISTER Process Technologies rejects any guarantee claims for tools which are not in their original condition. The tools must never be altered or changed.

Technical data and specifications are subject to change without prior notice.

Your authorised Service Centre is: